

Making Work Pay in Illinois

Current Policies and Recommendations for Reform

Sarah Fass Policy Associate, NCCP

Family Impact Seminar Springfield, IL | April 22, 2009





Who We Are

- NCCP is a public policy research center dedicated to the economic security, health, and well-being of lowincome children and families.
- Part of Columbia University's Mailman School of Public Health, NCCP promotes family-oriented solutions at the state and national levels.
- Our ultimate goal: Improved outcomes for the next generation.





Today's Presentation

- ◆ The Challenge: Making Work Pay
- Policy Recommendations





The Challenge:

Making Work Pay





The Challenge

- Even many full-time workers can't make ends meet.
- "Work supports" such as earned income tax credits, child care assistance, health insurance, and food stamps - can help.
- These benefits encourage, support, and reward employment.





The Challenge (cont'd)

- ◆ But available supports often aren't enough, and few families receive all of the benefits for which they're eligible.
- Moreover, most work supports are means-tested so families lose benefits as earnings increase - often before they're able to make ends meet without them.





NCCP's Family Resource Simulator

- The Family Resource Simulator is an online policy tool designed to assess the effectiveness of work support policies.
- The Simulator illustrates how:
 - ➤ Federal and state work supports can fill the gap between low wages and expenses.
 - Work supports fall short as family earnings increase.
 - ➤ Policy improvements can address "cliffs" and ensure that families are always better off as parents work and earn more.





A Comprehensive Work Support System Should:

- Provide adequate family resources. If parents work full time, their earnings combined with public benefits should be sufficient to cover basic family expenses.
- Reward progress in the workforce. When parents increase their earnings, their families should always be better off.





What it Takes to Make Ends Meet in Illinois

- ◆ A single parent with two children in Chicago needs to earn about \$23 an hour (about \$48,000 a year) to cover basic necessities.
- ◆ That's three times the state minimum wage (\$7.75 an hour) and almost three times the official poverty level for a family of three (\$17,600).

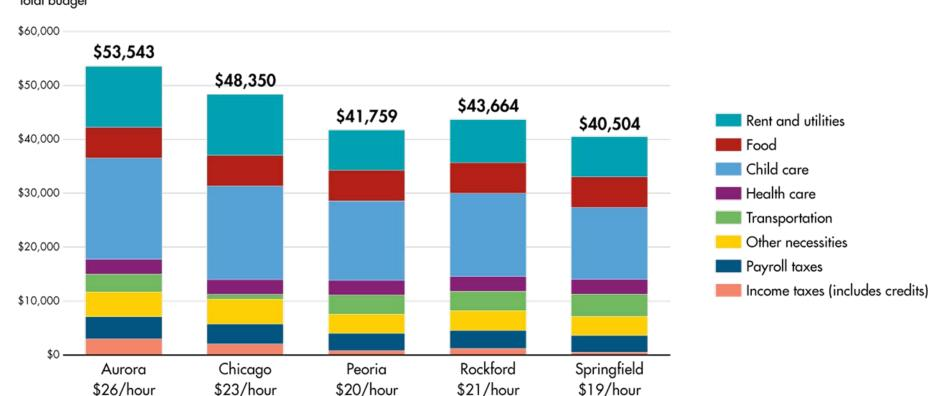




Basic Needs Budgets: Five Localities, Illinois

Single parent with two children, ages 3 and 6







Work Supports Can Help

- Work supports include earned income tax credits, child care assistance, health insurance, food stamps, and housing assistance.
- ◆ But for low-wage workers, it takes multiple benefits in addition to a full-time job to make ends meet.













Impact of Work Supports: Chicago, IL (2008)

Single parent with two children, ages 3 and 6 (assumes full-time employment at \$8/hour)

	Employment alone (no benefits; no tax credits)	Employment <i>plus</i> • food stamps • federal tax credits • state EITC • public health insurance	Employment plus • food stamps • federal tax credits • state EITC • public health insurance • child care subsidy
Annual Resources			
Earnings	\$16,640	\$16,640	\$16,640
Food Stamps	\$0	\$4,412	\$3,441
Federal EITC	\$0	\$4,453	\$4,453
Federal Child Tax Credit	\$0	\$734	\$734
Federal Child and Dependent Care Tax Credit	\$0	\$0	\$0
State EITC	\$0	\$223	\$223
Total Resources	\$16,640	\$26,462	\$24,490
nnual Expenses			
Rent and utilities	\$11,328	\$11,328	\$11,328
Food	\$5,691	\$5,691	\$5,691
Child care	\$17,361	\$17,361	\$962
Health insurance premiums	\$2,265	\$0	\$0
Out-of-pocket medical*	\$456	\$0	\$0
Transportation	\$900	\$900	\$900
Other necessities	\$4,595	\$4,595	\$4,595
Payroll taxes	\$1,273	\$1,273	\$1,273
Income taxes (excludes credits)	\$319	\$319	\$319
Total Expenses	\$44.188	\$40,734	\$25,068
let Resources: Resources minus Expenses	-\$27,548	-\$15,006	\$422

^{*}When all family members have free public health insurance, we assume that out-of-pocket medical expenses are minimal.

Source: NCCP's Family Resource Simulator, Illinois 2008 < www.nccp.org/tools/frs»,



Benefit "Cliffs" Keep Families Struggling

- As parents advance in the workforce, the loss of critical supports keeps them struggling to get ahead.
- ♦ The loss of certain benefits leads to "cliffs" that leave families worse off than they were before, despite increased earnings.
- Results are similar across the state.

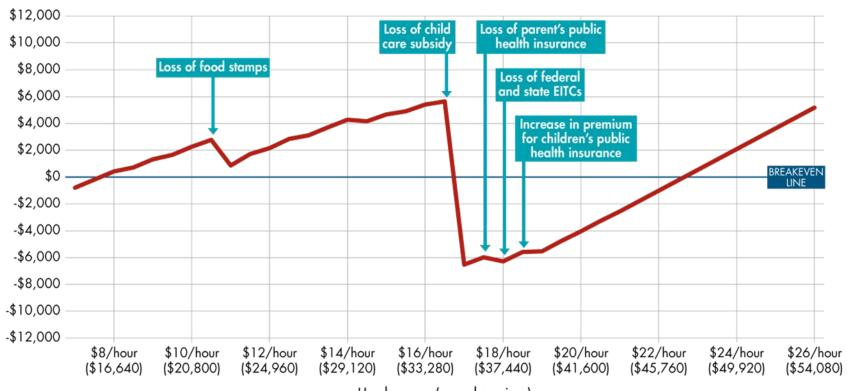




Net Family Resources as Earnings Increase: Chicago, IL

Single parent with two children, ages 3 and 6

Resources minus expenses (annual)



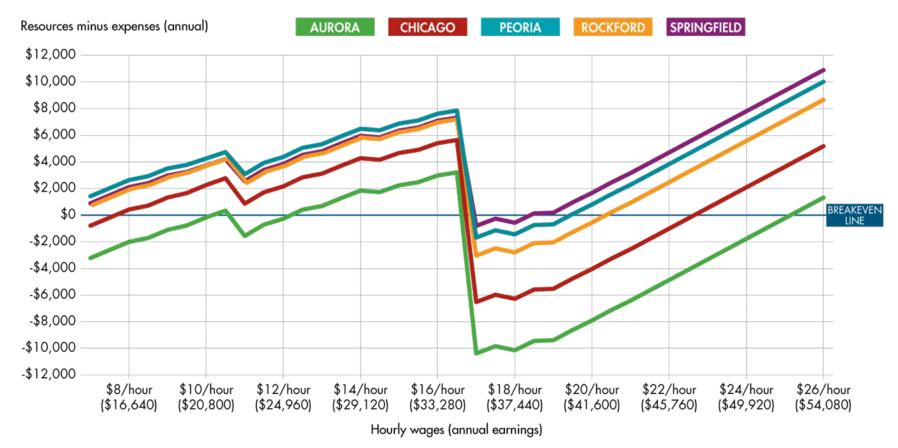
Hourly wages (annual earnings)

Source: National Center for Children in Poverty's Family Resource Simulator, Illinois 2008 www.nccp.org/tools/frs. When eligible the family receives the following work supports: federal and state tax credits, food stamps, public health insurance, and a child care subsidy.



Net Family Resources as Earnings Increase: Five Localities, Illinois

Single parent with two children, ages 3 and 6



Source: National Center for Children in Poverty's Family Resource Simulator, Illinois 2008 <www.nccp.org/tools/frs>. When eligible the family receives the following work supports: federal and state tax credits, food stamps, public health insurance, and a child care subsidy.



Policy Recommendations





Notable Policies in Illinois

- ◆ Public health insurance: All Kids made Illinois the first state to offer public health insurance to all children, regardless of income.
- ♦ Child care subsidies: Illinois is the largest state to provide subsidies to all eligible applicants.
- ♦ State Earned Income Tax Credit: Illinois has a refundable credit (5 percent of the federal).
- ♦ Minimum wage: \$7.75 (federal: \$6.55).





Strategies for Making Work Pay

- Phase benefits out gradually to avoid steep cliffs.
- Raise eligibility limits.
- Be mindful of program interactions so families don't lose multiple benefits simultaneously.
- Also need to serve a greater share of eligible families.





Reducing Benefit Cliffs in Illinois

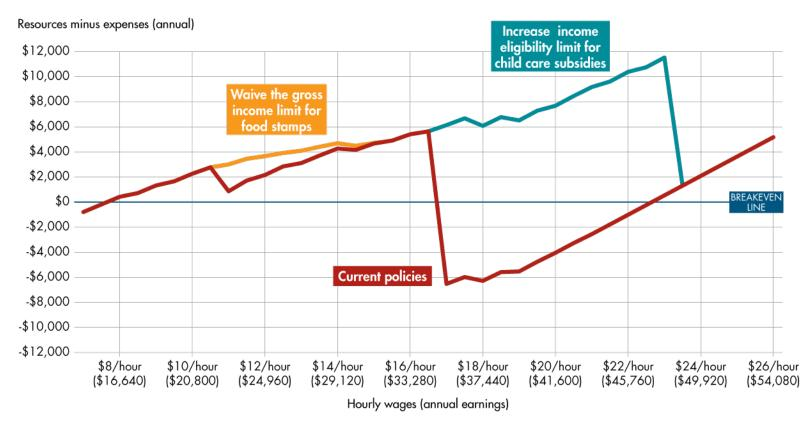
- ◆ The food stamp cliff could be eliminated by taking advantage of the federal food stamp option to expand "categorical eligibility."
- ◆ The child care cliff could be minimized by increasing the income limit for child care subsidies (from 200% FPL to 275% FPL).





Impact of Hypothetical Policy Reforms: Chicago, IL

Single parent with two children, ages 3 and 6



Source: National Center for Children in Poverty's Family Resource Simulator, Illinois 2008 <www.nccp.org/tools/frs>. When eligible the family receives the following work supports: federal and state tax credits, food stamps, public health insurance, and a child care subsidy.



Work Supports Make a Difference at the Lower End of the Income Spectrum

Two reforms to the state's TANF program:

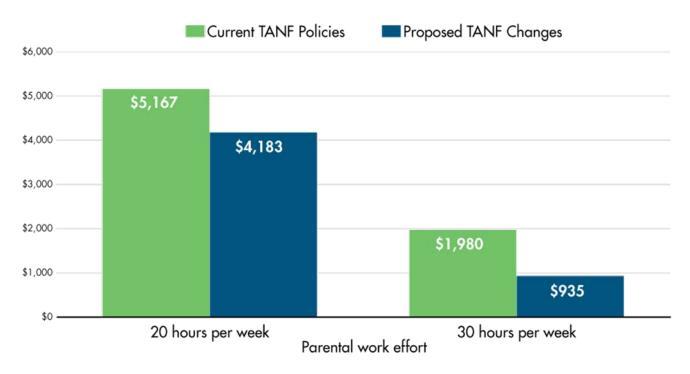
- ➤ Increase the TANF earned income disregard from twothirds to three-fourths.
- ➤ Raise TANF payment levels by 15%.





Annual Gap Between Resources and What it Takes to Make Ends Meet: Current Policies and Proposed TANF Changes

Single parent with two children, ages 3 and 6, Chicago, IL (assumes employment at \$8/hour)

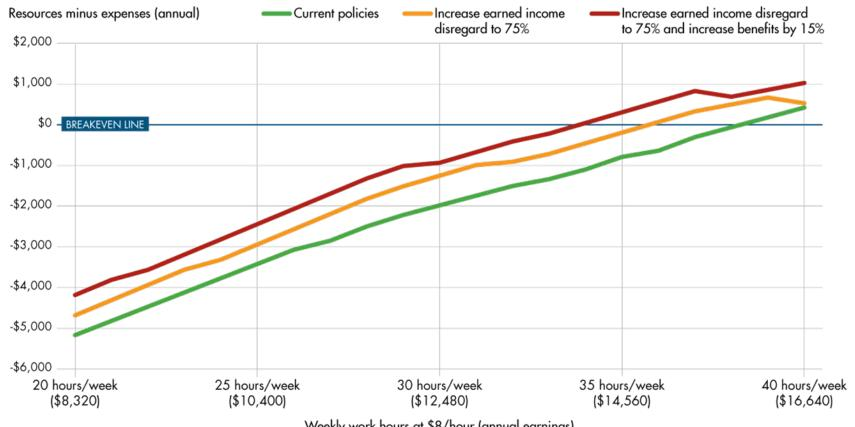


Source: National Center for Children in Poverty's Family Resource Simulator, Illinois 2008 <www.nccp.org/tools/frs>. In addition to TANF cash assistance, the family receives the following work supports: federal and state tax credits, food stamps, public health insurance, and a child care subsidy.



Impact of Changes in TANF Policy: Chicago, IL

Single parent with two children, ages 3 and 6



Weekly work hours at \$8/hour (annual earnings)

Source: National Center for Children in Poverty's Family Resource Simulator, Illinois 2008 < www.nccp.org/tools/frs>. When eligible the family receives the following work supports in addition to TANF: federal and state tax credits, food stamps, public health insurance, and a child care subsidy.



For More Information

Contact me:

Sarah Fass

646.284.9692

fass@nccp.org

Funding for this work is provided by the Annie E. Casey Foundation, with additional state and regional support.

